

Antiviral Activity of Natural Products Extracted from Marine Organisms

Bushra Uzair^{*}, Zahra Mahmood and Sobia Tabassum

Department of Bioinformatics and Biotechnology, International Islamic University, Islamabad, Pakistan

ARTICLE INFO	A B S T R A C T		
Article Type: Review Article	Many epidemics have broken out over the centuries. Hundreds and thousands of humans have died over a disease. Available treatments for infectious diseases have always been		
Article History: Received: 4 July 2011 Revised: 14 Aug 2011 Accepted: 25 Aug 2011 ePublished: 9 Nov 2011	limited. Some infections are more deadly than the others, especially viral pathogens. Thes pathogens have continuously resisted all kinds of medical treatment, due to a need for new treatments to be developed. Drugs are present in nature and are also synthesized <i>in vitr</i> and they help in combating diseases and restoring health. Synthesizing drugs is a hard an time consuming task, which requires a lot of man power and financial aid. However, the		
<i>Keywords:</i> Marine Life-Forms Antiviral Compounds Pharmacology HIV	natural compounds are just lying around on the earth, may it be land or water. Over a thou- sand novel compounds isolated from marine organisms are used as antiviral agents. Others are being pharmacologically tested. Today, over forty antiviral compounds are present in the pharmacological market. Some of these compounds are undergoing clinical and pre- clinical stages. Marine compounds are paving the way for a new trend in modern medi- cine.		

Introduction

In the world, animals, plants and microorganisms live together in an ecological niche. Pathogenicity is a liability, which cannot be completely obliterated; however it can be curable (Mayer and Hamann 2004).

Since the dawn of man, he has been vulnerable to microbial attack, from a mild fever to a fatal disease. Scientists have been working diligently to prepare vaccines or to discover cures for various infections. After experimenting with terrestrial life forms, researchers have obtained many antimicrobial compounds, which have been used for patient care (Marin Lit 1998; Cirne-Santos *et al.* 2008; Oku *et al.* 2004; Lee *et al.* 2006; Mayer and Hamann 2002). However, many new diseases have sprung up over the ages, which are resistant to many antibiotic drugs. The world is in need of more pharmacological agents, especially against viral infections.

For nearly one hundred thousand years, it has been known that marine life-forms can be used against microbial attacks. However, serious investigation started nearly half a century ago (Mayer and Hamann 2002). Researchers have opted for screening marine life forms for finding antiviral activity against viruses, such as HIV, HSV (1 and 2), and HCMV, etc. (Mayer and Hamann 2004; Oku et al. 2004; de Souza et al. 2005; Rodriguez et al. 2005).

The first credited work on studying marine natural products against the microbes was of Bergman, over 60 years ago (Bergman and Feeny 1951). During 1970s-1980s, many research papers on marine natural products were published and reviewed (Munro *et al.* 1987). Mostly studied phyla were (in order of preference): Porifera, Cnidaria, Chromophycota, Rhodophycota, Mollusca, Chordata, and Echinodermata (Marin Lit 1998).

After a comparative study between the pharmacological benefits from marine life forms and terrestrial ones, it was reported that marine invertebrates were preferred as their cytotoxic activity was quite high, (Garson 1994). Marine life-forms are under clinical trials since the early 1950s, to find anticancer marine metabolites (Fenical 1996; Nakao *et al.* 2001).

From 1998-2008, a massive amount of marine life forms were studied to extract the antiviral compounds. Many species showed remarkable activities against pathogenic viruses. However, this was observed *in vitro*. Chemical classification of the marine compounds was done to classify them into the following major marine chemical compounds; Polyketides, Terpenes, Nitrogen-containing

*Corresponding author: Bushra Uzair (PhD), Tel.: + 92 51 90192837, E-mail: shanibushra@yahoo.com Copyright © 2011 by Tabriz University of Medical Sciences compounds and Polysaccharides (Schimtz 1994). Marine compounds show antibacterial, antifungal, anti-malarial, anticoagulant and antiviral activities. They also affect cardiovascular and nervous systems. During 1999, 21 marine compounds underwent clinical trials. The antiviral pharmacology of the natural products of marine water reached its peak during 1999. Antiviral activity was screened against human immunodeficiency virus-1 (HIV-1), herpes simplex virus-2 (HSV-2), junin virus (JV), polio virus (PV), *molluscum contagiosum* dengue virus, severe acute respiratory syndrome (SARS) virus, measles virus and influenza virus (Comin *et al.* 1999; Hwang *et al.* 1999; Mayer and Lehman 2000; Rowley *et al.* 2002; Rodriguez *et al.* 2005).

Marine compounds from tunicates and sponges

Antiviral compounds, *halichondrin B, homohalichondrin B* and *isohomohalicondrin B;* were derived from the sponge *Lissodendoryx* sp. These compounds inhibited the proliferation of tumor cells after replication. For this purpose in vivo and in vitro trials have been established (Munro *et al.* 1987).

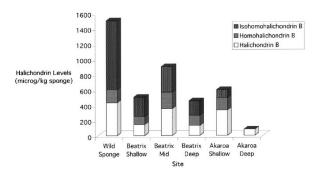


Fig. 1. Halichondrin levels in Lissodendoryx samples.

Antiviral bioactive compounds from marine Bacteria, Clam and marine Ascidian species

The causative agents of the most fatal diseases are viruses, such as cancer, anti-acquired immune deficiency syndrome (AIDS), herpes simplex (Mayer *et al.* 1998). Integrase is an integral enzyme of HIV. In 1999, a new compound, "alkaloid lamellarin α 20-sulphate" was discovered in an unidentified ascidian. This compound exhibited inhibition of integrase *in vitro* (Reddy *et al.* 1999). A series of antiviral compounds, "cyclic depsipeptides papuamides A, B, C and D" were derived from a family of sponges, *Theonella mirabilis* and *Theonella* *swinhoei*. Compounds A and B inhibited the infection of HIV in T-lymphoblastoid cells (Ford *et al.* 1999).

Another aromatic alkaloid, "Polycitone A" was isolated from an ascidian, *Polycitor* sp. It works as a potent inhibitor of reverse transcriptase of HIV and retroviruses as well as an inhibitor of DNA polymerases, (Loya *et al.* 1999). As it is a general inhibitor it cannot be used as an anti-HIV agent. However, with a few modifications and some new derivatives it can be used as such.

A compound glycosaminoglycan was discovered in a *Pseudomonas* sp. This compound exhibited antiviral activity against influenza virus A and B, (Ahmad *et al.* 1999). In some AIDS patients, HIV causes syncitia formation. One infected cell binds with another cell via CD4, resulting in a multinuclear HIV infected cell. Another antiviral compound, Sulphated β -galactan from clam displayed inhibition of HIV binding with CD4, *in vitro* (Amornrut *et al.* 1999).

Hydroxysteroids from marine echinoderms

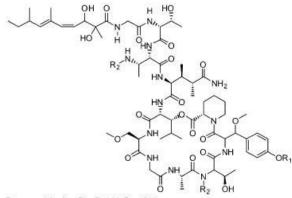
Poly-hydroxysteroids were isolated from the Brittle Star, *Astrotoma agassizzi*. These compounds caused the reduction of three human pathogenic viruses; HSV-2, JV, and PV-3 *in vitro*, (Comin *et al.* 1999). Sulfated polymannuroguluronate is an anti-AIDS drug candidate which targets CD4 in lymphocytes. Scientists have great hopes for this compound to be used against HIV (Miao et al. 2004).

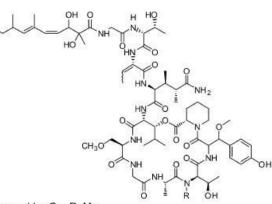
Antiviral activity shown by marine fungus


An antiviral compound sansalvamide was isolated from a fungus, *Fusarium* sp. Molluscum contagiosum is a poxvirus causing pink bumps (rash) in humans. This compound inhibited the topoisomerase enzyme of the poxvirus (Hwang *et al.* 1999).

Marine sponges

Rudi *et al.* (2001) discovered clathsterol from the Red Sea sponge (*Clathria* sp.). It caused the inhibition of RT-HIV, like the alkaloid compound of 1999 (Loya *et al.*). Microspinosamide was discovered by Rashid *et al.* (2001) and it was originated from a sponge, Sidonops microspinosa. It inhibited HIV growth, *in vitro*. Polyace-tylenetriol was derived from a specific sponge (*Petriosa* sp.). This compound inhibited the DNA and RNA directed DNA-polymerases, by reversible, noncompetitive mechanism, involving hydrophobic interaction (Loya *et al.* 2002). Calyceramides, derived from the marine sponge Discodermia calyx, showed inhibition of neuraminidase in influenza virus (Nakao *et al.* 2001).







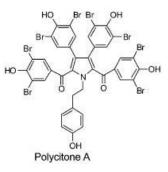


Fig. 2. Natural compounds from marine bacteria, ascidians and clams.

For HIV growth inhibition, neamphamide was discovered that was obtained from a marine sponge, Neamphius huxleyi (Oku et al. 2004). Crambescidin was isolated from a Monanchora sponge. It inhibited HIV-1 envelope fusion with normal cells, in vitro (Chang et al. 2003). Chill et al. (2004) discovered dehydrofurodendin from a Madagascan sponge, Lendenfeldia. It inhibits the RT-RNA and DNA directed DNA polymerases like polyacetylenetriol (Loya et al. 2002). Petrosia similis is a marine sponge which produces petrosins, for HIV growth inhibition (Venkateshwar Goud et al. 2003). Esculetin ethyl ester from sponge (Axinella cf. corrugata), this compound inhibits the protease 3CL of the SARS enzyme, (de Lira et al. 2007). It is effective against Corona virus. Mirabamides A, C and D were isolated from a sponge, Siliquariaspongia mirabilis. It inhibits the action of HIV-1 cell fusion (Plaza et al. 2007).

Seagrass and seaweed

Thalassoilins A, B and C were derived from sea grass, *Thalassia testudinum*. It inhibited HIV growth, HIV enzyme, and integrase, (Rowley *et al.* 2002). This ability was discovered in an ascidian. *Thalassia* A was reported to be the most active compound, (Reddy *et al.* 1999; Rashid *et al.* 2001). *Schizymenia binderi* is derived from marine red seaweed and causes the deactivation of HSV-1 and 2 by interfering with the haparan sulphate residues in the viral cells (Matsuhiro *et al.* 2005). Xylomannan, from red seaweed; *Scinaia hatei*, showed antiviral activity against HSV-1 and HSV-2 (Mandal *et al.* 2008).

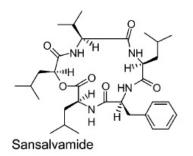


Fig. 3. Natural compound obtained from Fusarium sp.

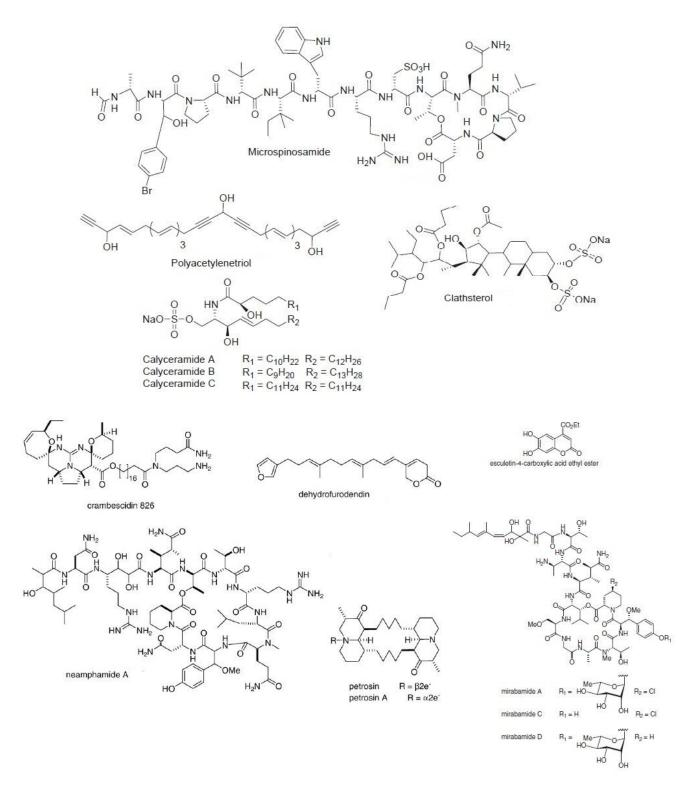


Fig. 4. Natural products extracted from marine sponges.

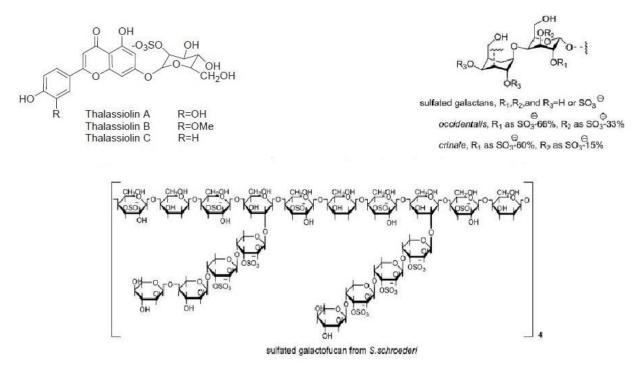


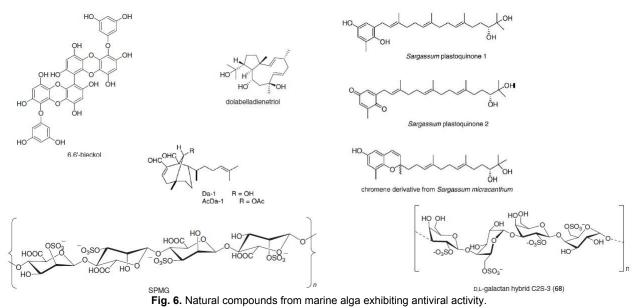
Fig. 5. Compounds obtained from Seaweed and Seagrass.

Marine alga

Extracts of marine microalgae exhibited in vitro suppression of the replication of haemorrhagic septicaemia virus (VHSV) and African swine fever virus (ASFV) (Fabregas et al. 1999). Dictyota menstrualis is an alga, from which, dictyota diterpenes was derived for the inhibition of HIV-1 replication in cell lines (Pereira et al. 2004). Rodriguez et al. (2005) isolated three polysaccharides from the marine alga, Callophyllis variegata. It was observed that they displayed antiviral activity against HSV-1 and 2 and dengue type 2. Researchers regarded them as "promising antiviral agents". Three fractions of sargassam plastiquinones were isolated from marine alga Sargassam micracanthum, for the inhibition of measles and cytomegalovirus, (Iwashima et al. 2005). It was suggested that it can be used as a lead compound in antihuman cytomegalovirus drug. De Souza et al. (2005) isolated griffithsin from a marine red alga, Giffithsia sp. It showed properties of being a microbiocide to prevent the sexual transmission of HIV and AIDS, in vitro. Mori et al. (2005) contributed in the characterization of this HIV inactivating protein compound, Griffithsin, which is a new type lectin. This was a remarkable discovery. D, L-galactan hybrid C2S- 3 from the alga Cryptonemia crenulata inhibits three strains of dengue type 2; it also inhibits the binding and penetrating the virus (Talarico et al. 2007). From the brown alga family, E. cava 6, 6'- Bieckol was extracted which is a phlorglucinol derivative suppressing the syncytia formation caused by HIV-1 infection (Artan et al. 2008). Cirne-Santos et al. (2008) discovered dolabelladienetriol from a family of brown alga, Dictyota pfaffii. This compound had the ability to inhibit HIV-1 replication. It inhibits the RT enzyme of the provirus. Lu et al. (2007) discovered a novel compound sulphated polymannuroguluronate (SPMG) from the brown alga, Laminaria aponica. It has a molecular weight of 8.0 KDa. It deactivated HIV-1 with a very high intensity, in vitro (Meiyu et al. 2003). It is an anti-AIDS drug candidate and is in the phase II of clinical trials in China. SPMG eliminates viral gene product, transactivator of transcription protein (Tat) - induced transduction. Tat stimulated calcium overload and caused apoptosis of cells. SPMG showed neuroprotective effect, i.e. no apoptosis occurred in the neural cells (Hui et al. 2008).

Marine diatoms

Naviculan was derived from a marine diatom *Navicula directa*, for the inhibition of viral replication of HSV-1 and 2 at early stages (Lee *et al.* 2006).



able	 Marine compounds hav 	ing antiviral pharmacologica	I potential since 1999 to 2008

Compound/organism	Chemistry	Pharmacological activity	Molecular Mechanism of Action	Country	References
Lamellarin a-20- sulfate/Tunicate	Tyrosine-based	In vitro HIV infection	HIV integrase	IND, USA	Reddy <i>et al</i> . 1999
Papuamides A–D/sponge	Depsipeptide	In vitro HIV infection	Undetermined	CAN, USA	Ford <i>et al.</i> 1999
Polycitone A /Tunicate	Tyrosine-based	In vitro anti-RT inhibition	DNA polymerase inhibition	ISRA	Loya <i>et al</i> . 1999
Glycosaminoglycan /Bacterium	Sulfated	In vitro anti- influenza A & B inhibi-	influenza A virus inhibition	JPN	Ahmad et al. 1999
	Polysaccharide	tion			
Sulfated β-galactan /Clam	Sulfated Polysaccharide	In vitro syncitia formation inhibition	Inhibition of HIV binding to CD4	S. KOR, JPN, USA	Amornrut <i>et al.</i> 1999
Poly-hydroxysteroids /Brittle	Sterol	In vitro reduction of HSV-2, JV, PV	Sulfate at C-21, C-2 and C-3 critical for inhibi-	ARG	Comin <i>et al</i> . 1999
Star		plaque formation	tion		
Sansalvamide /Fungus	Depsipeptide	Molluscum contagiosum virus topoisomerase inhibition	DNA binding and relaxation inhibition	USA	Hwang et al. 1999
Clathsterol/sponge	Sulfated sterol	HIV reverse transcriptase inhibition	Undetermined	ISRA, S. AFR	Rudi <i>et al.</i> 2001
Microspinosamide/sponge	Depsipeptide	HIV-growth inhibition	Undetermined	USA	Rashid et al. 2001
Polyacetylenetriol/sponge	Fatty acid	RNA- and DNA-directed DNA polymerase inhibition	Reversible non-competitive inhibition, with hydrophobic interactions	ISRA	Loya et al. 2002
Thalassiolins A–C/sea grass	Sulfated	HIV-1 integrase inhibition and HIV	Binding to catalytic domain of HIV-1 integrase	USA	Rowley et al. 2002
Sulfated flavones	flavones	growth <i>in vitro</i>			
Calyceramides A–C/sponge	Fatty acid	Neuraminidase inhibition	Undetermined	JAPN	Nakao et al. 2001
Crambescidin/sponge	Alkaloid	HIV-1 envelope-mediated fusion inhibition <i>in vitro</i>	Undetermined	USA	Chang et al. 2003
Dehydrofurodendin/sponge	Furanoterpene	RT RNAand DNA-directed DNA polymerase inhibition	Undetermined	ISRA, FRA	Chill et al. 2004
Neamphamide A/sponge	Depsipeptide	HIV-growth inhibition	Undetermined	USA	Oku et al. 2004
Dictyota diterpenes/alga	Diterpene	Inhibition of HIV-1 replication in cell	RNA-dependent DNA-polymerase RT inhibi-	BRA	Pereira et al. 2004
		line	tion		
Petrosins/sponge	Alkaloid	HIV-growth inhibition	Giant cell formation and RT inhibition	IND	Venkateshwar Goud et al. 200
<i>Callophylis variegate</i> galac- tans/alga	Polysaccharide	Herpes simplex and dengue type 2 inhibition	Undetermined	ARG	Rodriguez et al. 2005
Naviculan/diatom	Polysaccharide	Herpes simplex 1 and 2 inhibition	Undetermined	JPN	Lee <i>et al</i> . 2006
Schizymenia binderi sulfated galactan/alga	Polysaccharide	Herpes simplex 1 and 2 inhibition	Interference with HSV-heparan sulfate cellular residues	ARG, CHL	Matsuhiro et al. 2005
Sargassum plastoqui- nones/sponge	Terpenoid	Measles and cytomegalovirus Inhibition	Lipid peroxidation observed	JPN	Iwashima et al. 2005
Griffithsin/alga	Protein	T- and M-tropic HIV-1 inhibition	Inhibition of CD4- dependent gp120 binding	USA	De Souza et al. 2005
Griffithsin/alga	Protein	HIV inactivation	Binds to viral glycoproteins in a monosac- chride manner	USA	Mori <i>et al</i> . 2005
Esculetin ethyl ester/sponge	Polyketide	SARS-Corona virus viral protease 3CL inhibition	Undetermined	BRA, CAN	De Lira <i>et al</i> . 2007
Cryptonemia crenulata galac- tan/alga	Polysaccharide	Dengue type 2 inhibition	Inhibition of viral binding and cell penetration	ARG, BRA	Talarico et al. 2007
5,6'-Bieckol/alga	Shikimate	Inhibition of HIV-1 Infection	Viralp24antigen production and reverse transcriptase inhibition	CHN, S. KOR	Artan <i>et al</i> . 2008
Dolabelladienetriol/alga	Terpenoid	Inhibition of HIV-1 Replication	Noncompetitive inhibition of reverse tran- scriptase	BRA	Cirne-Santos et al. 2008
Mirabamides A, C and D/sponge	Peptide	Inhibition of HIV-1 fusion	InteractionwithHIV-1 envelope glycoproteins	NZL, USA	Plaza et al. 2007
Sulfated SPMG/alga	Polysaccharide	Inhibition of HIV-1 infection	Inhibition of HIV-1 Tat induced angiogenesis	CHN	Lu et al. 2007

Conclusion

Since 1940s, scientists have been trying to find cures for fatal viruses like HIV, HSV and HCMV. Marine based antiviral compounds are to be approved for patient use by the US Food and Drug Association. The isolated compounds undergo various stages of preclinical and clinical trials. They pass through different phases before being approved for human use. Then those showing higher activity than the others are subjected to clinical trials, where they are subjected for dry development after QSAR activity.

The clinical trials are still going on and it is expected that antiviral compounds will be used for patients soon, as it will be much better than chemotherapies and radiotherapies. It has little side-effects. 97% of the world is marine water, from which only 5% has been explored and these compounds have been extracted. However, there is a lot of area to cover and it beckons us to work on it.

The future trends show the use of "polymer therapeutics", in which specific target drug designing system is used. Drugs are attached to a water soluble polymer and injected at a specific site of infection/disease. In this process, the pharmacokinetic properties of the drugs are enhanced. It is a huge help in drug designing and cancer chemotherapy (Dumdei *et al.* 1997).

Ethical issues

None to be declared.

Conflict of interests

None to be declared.

Acknowledgement

This review was made possible due to the funding of Higher Education Commission (HEC) of Pakistan. The research program project number is; PM-IPFP/HRD/HEC/2010/1815.

References

Ahmad AS, Matsuda M, Shigeta S and Okutani K. **1999**. Revelation of antiviral activities by artificial sulfation of a glycosaminoglycan from a marine *Pseudomonas*. *Mar. Biotechnol*.1, 102–106.

Amornrut C, Toida T, Imanari T, Woo ER, Park H, Linhardt R, *et al.* **1999**. A new sulfated beta-galactan from clams with anti-HIV activity. *Carbohydrate Res.* 321, 121–127.

Artan M, Li Y, Karadeniz F, Lee SH, Kim MM, Kim SK, *et al.* **2008.** Anti-HIV-1 activity of phloroglucinol derivative, 6, 6'bieckol, from Ecklonia cava. *Bioorg. Med. Chem.* 16, 7921–7926. Bergman W and Feeney RJ. **1951**. Nucleosides of sponges. J. Org. Chem. 16, 981–987.

Chang L, Whittaker NF and Bewley CA. **2003**. Crambescidin 826 and dehydrocrambine A: new polycyclic guanidine alkaloids from the marine sponge *Monanchora sp.* that inhibit HIV-1 fusion. *J. Nat. Prod.* 66, 1490–1494.

Chill L, Rudi A, Aknin M, Loya S, Hizi A, Kashman Y, *et al.* **2004.** New sesterterpenes from Madagascan Lendenfeldia sponges. *Tetrahedron* 60, 10619–10626.

Cirne-Santos CC, Souza TM, Teixeira VL, Fontes CF, Rebello MA, Castello-Branco LR, *et al.* **2008**. The dolabellane diterpene dolabelladienetriol is a typical noncompetitive inhibitor of HIV-1 reverse transcriptase enzyme. *Antiviral Res.* 77, 64–71.

Comin MJ, Maier MS, Roccatagliata AJ, Pujol CA and Damonte EB. **1999.** Evaluation of the antiviral activity of natural sulfated polyhydroxysteroids and their synthetic derivatives and analogs. *Steroids* 64, 335–340.

De Lira SP, Seleghim MH, Williams DE, Marion F, Hamill P, Jean F, *et al.* **2007**. A SARS-coronovirus 3CL protease inhibitor isolated from the marine sponge *Axinella cf. corrugata*: structure elucidation and synthesis. *J. Braz. Chem. Soc.* 18, 440–443.

De Souza PH, Leao-Ferreira LR, Moussatche N, Teixeira VL, Cavalcanti DN, Da Costa LJ, *et al.* **2005**. Effects of diterpenes isolated from the Brazilian marine alga *Dictyota menstrualis* on HIV-1 reverse transcriptase, *Planta Med* 71, 1019–1024.

Dumdei EJ, Blunt JW, Munro MHG and Pannell LK. **1997**. Isolation of calyculins, calyculinamides, and swinholide H from the New Zealand deep-water marine sponge *Lamellomorpha strongylata*. J. Org. Chem. 62, 2636–2639.

Fabregas J, García D, Fernandez-Alonso M, Rocha AI, Gómez-Puertas P, Escribano JM, *et al.* **1999**. *In vitro* inhibition of the replication of haemorrhagic septicaemia virus (VHSV) and African swine fever virus (ASFV) by extracts from marine microalgae. *Antiviral Res.* **44**, 67–73.

Fenical W. **1996**. Marine biodiversity and the medicine cabinet. The status of new drugs from marine organisms. *Oceano-graphy* 9, 23–27.

Ford PW, Gustafson KR, McKee TC, Shigematsu N, Maurizi LK, Pannell LK, *et al.* **1999.** Papuamides A–D, HIV-inhibitory and cytotoxic depsipeptides from the sponges *Theonella mirabilis* and *Theonella swinhoei* collected in Papua New Guinea. *J. Am. Chem. Soc.* **121**, 5899–5909.

Garson MJ. **1994**. The biosynthesis of sponge secondary metabolites: why it is important. In: van Soest, R.W.M., van Kempen, T.M.G., Braekman, J-C. (Eds.), Sponges in Time and Space. Balkema, Rotterdam, pp. 427–440.

Hui B, Li J and Geng MY. **2008.** Sulfated polymannuroguluronate, a novel anti-acquired immune deficiency syndrome drug candidate, decreased vulnerability of PC12 cells to human immunodeficiency virus tat protein through attenuating calcium overload. *J. Neurosci. Res.* 86, 1169–1177. Hwang Y, Rowley D, Rhodes D, Gertsch J, Fenical W, Bushman F, *et al.* **1999.** Mechanism of inhibition of a poxvirus topoisomerase by the marine natural product sansalvamide A. *Mol. Pharmacol.* 55, 1049–1053.

Iwashima M, Mori J, Ting X, Matsunaga T, Hayashi K, Shinoda D, *et al.* **2005**. Antioxidant and antiviral activities of plastoquinones from the brown alga *Sargassum micracanthum*, and a new chromene derivative converted from the plastoquinones, *Biol. Pharm. Bull.* 28, 374–377.

Lee JB, Hayashi K, Hirata M, Kuroda E, Suzuki E, Kubo Y, *et al.* **2006**. Antiviral sulfated polysaccharide from *Navicula directa*, a diatom collected from deep-sea water in Toyama Bay, *Biol. Pharm. Bull.* 29, 2135–2139.

Loya S, Rudi A, Kashman Y and Hizi A. **1999**. Polycitone A, a novel and potent general inhibitor of retroviral reverse transcriptases and cellular DNA polymerases. *Biochem. J.* 344, 85–92.

Loya S, Rudi A, Kashman Y and Hizi A. **2002**. Mode of inhibition of HIV-1 reverse transcriptase by polyacetylenetriol, a novel inhibitor of RNA- and DNA-directed DNA polymerases. *Biochem. J.* 362, 685–692.

Lu CX, Li J, Sun YX, Qi X, Wang QJ, Xin XL, *et al.* **2007**. Sulfated polymannuroguluronate, a novel anti-AIDS drug candidate, inhibits HIV-1 Tatinduced angiogenesis in Kaposi's sarcoma cells. *Biochem. Pharmacol.* **74**, 1330–1339.

Mandal P, Pujol CA, Carlucci MJ, Chattopadhyay K, Damonte EB and Ray B. **2008**. Anti-herpetic activity of a sulfated xylomannan from *Scinaia hatei*. *Phytochemistry* 69, 2193–2199.

Marin Lit. **1998**. A marine literature database maintained by the Marine Chemistry Group, University of Canterbury, Christchurch, New Zealand.

Matsuhiro B, Conte AF, Damonte EB, Kolender AA, Matulewicz MC, Mejias EG, *et al.* **2005.** Structural analysis and antiviral activity of a sulfated galactan from the red seaweed *Schizymenia binderi* (Gigartinales, Rhodophyta), *Carbohydr. Res.* 340 2392–2402.

Mayer AMS. **1998**. Therapeutic implications of microglia activation by lipopolysaccharide and reactive oxygen species generation in septic shock and central nervous system pathologies: a review. *Medicina (Buenos Aires)* 58, 377–385.

Mayer AMS and Hamann MT. **2002**. Marine pharmacology in 1999: compounds with antibacterial, anticoagulant, antifungal, anti-inflammatory, anthelmintic, anti-inflammatory, antiplatelet, antiprotozoal and antiviral activities; affecting the cardiovascular, endocrine, immune, and nervous systems; and other miscellaneous mechanisms of action. *Comp. Biochem. Physiol. C, Comp. Pharmacol. Toxicol.* 132, 315–339.

Mayer AMS and Hamann MT. **2004**. Marine pharmacology in 2000: marine compounds with antibacterial, anticoagulant, antifungal, anti-inflammatory, antimalarial, antiplatelet, antituberculosis, and antiviral activities; affecting the cardiovascular, immune, and nervous systems and other miscellaneous mechanisms of action. *Mar. Biotechnol. (NY)* 6, 37–52.

Mayer AMS and Lehmann VKB. 2000. Marine pharmacology in 1998: marine compounds with antibacterial, anticoagulant,

antifungal, anti-inflammatory, anthelmintic, antiplatelet, antiprotozoal, and antiviral activities; with actions on the cardiovascular, endocrine, immune, and nervous systems; and other miscellaneous mechanisms of action. *Pharmacologist* 42, 62– 69.

Meiyu G, Fuchuan L, Xianliang X, Jing L, Zuowei Y and Huashi G. **2003**. The potential molecular targets of marine sulfated polymannuroguluronate interfering with HIV-1 entry. Interaction between SPMG and HIV-1 rgp120 and CD4 molecule. *Antivir. Res.* 59, 127–135.

Miao B, Geng M, Li J, Li F, Chen H, Guan H, *et al.* **2004.** Sulfated polymannuroguluronate, a novel anti-acquired immune deficiency syndrome (AIDS) drug candidate, targeting CD4 in lymphocytes. *Biochem. Pharmacol.* 68, 641–649.

Mori T, O'Keefe BR, Sowder RC, Bringans S, Gardella R, Berg S, *et al.* **2005**. Isolation and characterization of griffithsin, a novel HIV-inactivating protein, from the red alga *Griffithsia sp*, *J.Biol. Chem.* 280, 9345–9353.

Munro MHG, Luibrand RT and Blunt JW. **1987**. The search for antiviral and anticancer compounds from marine organisms. In: Scheuer PJ. (Ed.), Bioorganic Marine Chemistry, vol. 1. Verlag Chemie, Berlin, pp. 93–176.

Nakao Y, Takada K, Matsunaga S and Fusetani N. **2001**. Calyceramides A– C: neuraminidase inhibitory sulfated ceramides from the marine sponge *Discodermia calyx. Tetrahedron* 57, 3013–3017.

Oku N, Gustafson KR, Cartner LK, Wilson JA, Shigematsu N, Hess S, *et al.* **2004**. Neamphamide A, a new HIV-inhibitory depsipeptide from the Papua New Guinea marine sponge *Neamphius huxleyi. J. Nat. Prod.* 67, 1407–1411.

Pereira HS, Leao-Ferreira LR, Moussatche N, Teixeira VL, Cavalcanti DN, Costa LJ, *et al.* **2004**. Antiviral activity of diterpenes isolated from the Brazilian marine alga *Dictyota menstrualis* against human immunodeficiency virus type 1 (HIV-1). *Antivir. Res.* 64, 69–76.

Plaza A, Gustchina E, Baker HL, Kelly M and Bewley CA. 2007. Mirabamides A–D, depsipeptides from the sponge *Sili-quariaspongia mirabilis* that inhibit HIV-1 fusion. *J. Nat. Prod.* 70, 1753–1760

Rashid MA, Gustafson KR, Cartner LK, Shigematsu N, Pannell LK and Boyd MR. **2001**. Microspinosamide, a new HIVinhibitory cyclic depsipeptide from the marine sponge *Sidonops microspinosa*. J. Nat. Prod. 64, 117–121.

Reddy MV, Rao MR, Rhodes D, Hansen MS, Rubins K, Bushman FD, *et al.* **1999**. Lamellarin alpha 20-sulfate, an inhibitor of HIV-1 integrase active against HIV-1 virus in cell culture. *J. Med. Chem.* **42**, 1901–1907.

Rodriguez MC, Merino ER, Pujol CA, Damonte EB, Cerezo AS and Matulewicz MC. **2005**. Galactans from cystocarpic plants of the red seaweed *Callophyllis variegata* (Kallymeniaceae, Gigartinales), *Carbohydr. Res.* 340, 2742–2751.

Rowley DC, Hansen MS, Rhodes D, Sotriffer CA, Ni H, McCammon JA, *et al.* **2002**. Thalassiolins A– C: new marinederived inhibitors of HIV cDNA integrase. *Bioorg. Med. Chem.* 10, 3619–3625. Rudi A, Yosief T, Loya S, Hizi A, Schleyer M and Kashman Y. **2001**. Clathsterol, a novel anti-HIV-1 RT sulfated sterol from the sponge *Clathria* species. *J. Nat. Prod.* 64, 1451–1453.

Schmitz FJ. **1994**. Cytotoxic compounds from sponges and related microfauna. In: van Soest, R.W.M., van Kempen, T.M.G., Braekman, J-C. (Eds.), Sponges in Time and Space. Balkema, Rotterdam, pp. 485–496

Talarico LB, Duarte ME, Zibetti RG, Noseda MD and Damonte EB. **2007**. An algal derived DL-galactan hybrid is an efficient preventing agent for *in vitro* dengue virus infection. *Planta Med.* 73, 1464–1468.

Venkateshwar Goud T, Srinivasa Reddy N, Raghavendra Swamy N, Siva Ram T and Venkateswarlu Y. **2003**. Anti-HIV active petrosins from the marine sponge *Petrosia similis*. *Biol. Pharm. Bull.* 26, 1498–1501.